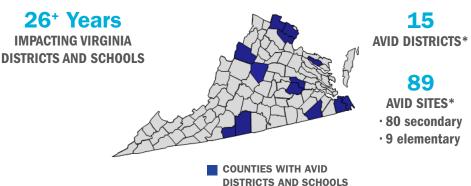


SNAPSHOT

AVID, Advancement Via Individual Determination,

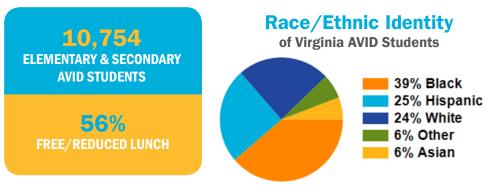
is a 501(c)(3) nonprofit organization established in 1980. During the 2017-18 school year, AVID impacted more than 2 million students, providing academic and social support to ensure students' success in high school, college, and careers.

-AVID Virginia's Expansion Opportunity:



*District and site counts are reflective of the 2017-18 school year.

Virginia Students Served:



AVID. (2018). AVID secondary and elementary data collection [Electronic Database].

AVID holds **ALL** students to high expectations



97%

of AVID Virginia Seniors Completed Four-Year College Entrance Requirements

Goals of AVID's College Readiness System

- Accelerate under-achieving students who have potential into more rigorous courses
- ✓ Teach academic and social skills not targeted in other classes
- Provide intensive support with in-class tutors and a strong student-teacher relationship
- Create a positive peer group for students
- Develop a sense of hope and personal achievement through hard work and determination

AVID National Demonstration Schools



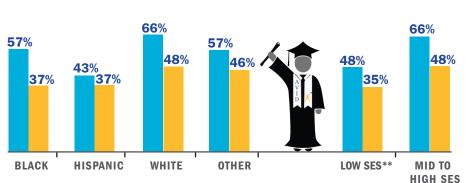
AVID National Demonstration
Schools are exemplary models of
the AVID College Readiness System.
Demonstration Schools undergo
a rigorous validation process and
are required to be revalidated every
few years to ensure high levels of
implementation, with quality and
fidelity to AVID strategies schoolwide.

AVID Virginia – Closing the Achievement Gap for College Enrollment

Enrollment* at Four-Year College Campuses: 2016-17

AVID Virginia seniors are enrolling at more consistent rates between major subgroups than the U.S. population overall.

U.S. Overall



*Enrollment data for the first fall term after high school; **Socio-Economic Status (SES)
AVID. (2017). AVID senior data collection: AVID seniors in Virginia N=571 [Electronic Database].
National Bureau of Economic Research. (2017). Current Population Survey supplement files [Data File, Oct. 2017].
Retrieved from http://www.nber.org/data/cps.html

U.S. Census Bureau. (2017). Table 7. Enrollment status of high school graduates 15 to 24 years old, by type of school, attendance status, and sex: October 2017 [Data File]. Retrieved from https://census.gov/data/tables/2017/demo/school-enrollment/2017-cps.html

Impressive Results for AVID Virginia Seniors



AVID Virginia

100%



82%Applied to Four-Year College/University

Took at Least One Course of Rigor*

Graduated from High School Average High School GPA 77%
Accepted

*Course of rigor: AP®/IB®/Cambridge® AVID. (2018). AVID senior data collection: AVID seniors in Virginia N = 850 [Electronic Database].

726

AVID Virginia Educators Deepen Their Knowledge

Virginia teachers, administrators, and counselors were AVID-trained in 2018

AVID is not just about changing students' lives—it's about changing families' lives, putting future generations on a path for success. At parent meetings and in the community, parents would seek me out to let me know that they were inspired to go to college because of what their child was learning in AVID and that they were learning and implementing AVID strategies and finding success.

— Melissa T. Goodwin, Ed.S Supervisor of Secondary English Chesapeake Public Schools Chesapeake, VA

